

# RTLFM | RUTLAND LINEAR FLUSH MOUNT

3 CCT COLOR PREFERENCE®

## **KEY FEATURES**

- Luminaire uses ETI's patented Color Preference® with 3 Selectable CCTs Standard (3000K, 3500K, 4000K, 5000K), plus NightLightR™, 2000K nightlight feature
- · 80+ CF
- TRIAC Dimming Down to 10% (120V)

# **SPECIFICATIONS**

#### Construction

- · Cold Rolled Steel Back Plate
- · White Finish

# Optics

- · Polymer diffuser lens for zero pixelation and overall visual comfort
- · Uniform, even light distribution
- · Backlit technology

#### Installation

- Field select CCT using integral switch located on fixture end prior to installation.
  Ships at 3000K
- Includes Quick Fit Installation Kit. Simply mount the bracket to the ceiling and slide the fixture into place.

#### **Electrical**

- $\cdot~>50,\!000$  hour LEDs at L70 for reduced maintenance
- · Operates at 120V, 60Hz
- TRIAC dimming, down to 10%\* (120V)
- Operating Temperature: -4°F to 104°F (-20°C to 40°C)
- ETI's patented selectable CCT COLOR PREFERENCE\* allows for easy field-adjustable color temperature selection with switch located inside fixture.
- \* Always consult dimmer manufacturer for proper use, installation and compatibility (some dimmers may require a neutral in the wall box).

## Warranty

5-Year Standard Warranty. See terms at: <u>ETISSL.com/warranty/</u>

KEY DATA			
LUMEN RANGE	4322 – 4890		


53.6 - 57.4

L70/>50,000

81 – 85

DATE:	PROJECT:		
TYPE:	NOTES:		
CATALOG #:			











## Certifications & Test Data

- · All luminaires are ETL Listed (US, C) for Damp Location
- Adheres to LM63, LM79, LM80 and TM21 industry standards for photometric, lumen maintenance and lifetime calculations
- Suitable for use in closets when installed in accordance to NEC Section 410.16 (A)(1) and 410.16 (C)(1)





















WATTAGE RANGE

EFFICACY RANGE (LPW)

REPORTED LIFE (HOURS)

## **CATALOG LOGIC**



with 2000K Nightlight

Notes:

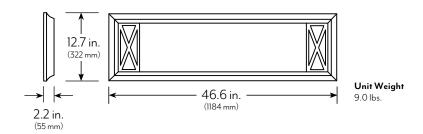
1. Ships at 3000K CCT. Installing contractor responsible for ensuring desired CCT selected during installation.

## STOCK ORDERING INFORMATION

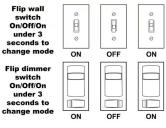
CATALOG PART NUMBER	ORDER NUMBER	DESCRIPTION	CASE QTY	CRI	сст	WATTS (NOM.)	LUMEN PKG.	DELIVERED LUMENS	LPW	VOLTAGE	DIM
					Nightlight	20	250	265	19	120V	TRIAC
DTI 514 17 0 CD71 II CV TD 14/11	6050004004	Rutland Linear Flush	2		3000K	55	4500	4137	75		
RTLFM-13-8CP3NL-SV-TD-WH	C05008402A	Mount with Nightlight, 2 4' x 13"		80+	4000K	55	4500	4631	79		
	'				5000K	55	4500	4185	75		

Notes: 1. For more delivered lumens and test data see pages 3, or visit ETISSL.com

## **DIMENSIONS / DETAILS**











Easy access to color temperature on back

Ships at 3000K

# **MOUNTING**

Includes Quick Fit Installation Kit: Simply mount the bracket to the ceiling and slide the fixture into place.



## PERFORMANCE / Data

#### Lumen Maintenance

Ambient Temp.	TM-21 Lumen Maintenance (54,000 hours)
25° C (77° F)	89%
Ambient Temp.	TM-21 Theoretical L70 (hours)
25° C (77° F)	> 50,000

## Load Information

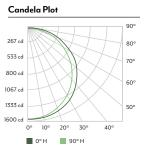
Power Factor	> 0.90
THD	< 20%
Frequency	60 Hz
Low Temp Start / Max Temp	-4°F to 104°F (-20°C to 40°C)

#### **PHOTOMETRIC SAMPLES**

# S IES

Luminaire Data:				
	CCT & CRI	4000K, 80+ CRI		
	DELIVERED LUMENS	4631		
	WATTAGE	58.4W		
	EFFICACY	79		
	SPACING	0° = 1.34 90° = 1.25		

Photometric values based on tests performed in compliance with LM-63  $\&\,LM-79$ 



## **DIMMER COMPATIBILITY LIST**

DIMMER BRAND	DIMMER MODEL
TRIAC DIMMERS	
LUTRON	MACL-153MLH-WH
LUTRON	STCL-153PH-WH
LEVITON	R11-DSL06-1TW
LEVITON	R00-RNL06-0TW
LEVITON	R02-DW6HD-2RW
TP-LINK	HS220
COMMERCIAL ELECTRIC	HPDA311CWB
LUTRON	LECL-153
LUTRON	SCL-153P
LUTRON	NTCL-250
LUTRON	GT-150
LEVITON	DSL06-1LZ
LEVITON	TSL06
LEVITON	RDL06
COOPER	9540
COOPER	9573
COOPER	DLC03P
COOPER	SUT7
COOPER	TAL06P2

<sup>\*</sup> Always consult dimmer manufacturer for proper use, installation and compatibility (some dimmers may require a neutral in the wall box).