

SL 7" SPIN LIGHT FLUSH MOUNT

3 CCT COLOR PREFERENCE®

KEY FEATURES

- \cdot Luminaire uses ETI's patented Color Preference $^{\circ}$ with 3 Selectable CCTs (3000K, 4000K, 5000K)
- This patented SpinLight® converts a bare lamp holder into a high-performing, energy-efficient, LED flush mount ceiling light
- · SPEEDMOUNT® Kit included
- · Damp Location Rated

SPECIFICATIONS

Construction

- · PC Housing and Shade
- · E26 Medium Base

Optics

- · High impact, acrylic shade for zero pixelation and overall visual comfort
- · Uniform, even light distribution

Installation

- Twists into most E26 medium based socket/lamp holder (integrated E26 base)
- · Also includes a SPEEDMOUNT® Kit for remodel and new construction installations—converts a junction box into a lamp holder
- Field select CCT using integral switch behind the lens prior to installation. Ships at 3000K

Electrical

- · > 50,000 hour LEDs at L70 for reduced maintenance
- · Operates at 120V, 60Hz
- · Non-Dimmable
- Operating Temperature: -4°F to 104°F (-20°C to 40°C)
- ETI's patented selectable CCT COLOR PREFERENCE* allows for easy field-adjustable color temperature selection with switch located inside fixture.

Warranty

5-Year Standard Warranty. See terms at: <u>ETISSL.com/warranty/</u>

DATE:	PROJECT:
TYPE:	NOTES:
CATALOG #:	











Certifications & Test Data

- All luminaires are ETL Listed (US, C) for Damp Location
- · Adheres to LM63, LM79, LM80 and TM21 industry standards for photometric, lumen maintenance and lifetime calculations
- Suitable for use in closets when installed in accordance to NEC Section 410.16 (A)(1) and 410.16 (C)(1)









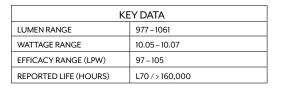






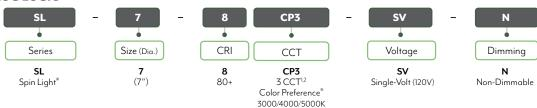








CATALOG LOGIC



Notes

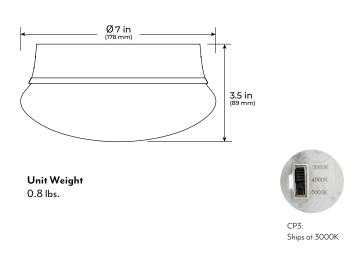
1. Ships at lowest CCT. Installing contractor responsible for ensuring desired CCT selected during installation.

STOCK ORDERING INFORMATION

CATALOG PART NUMBER	ORDER NUMBER	DESCRIPTION	CASE QTY	CRI	сст	WATTS (NOM.)	LUMEN PKG. ¹	DELIVERED LUMENS	LPW	VOLTAGE	DIMMABILITY
SL-7IN-8CP3-SV-N	C02002403D	7" Spin Light [®] Flush Mount	5	80+	3000K	10.5	1000	977	97	120V	Non-Dimmable
					4000K	10.5	1000	1061	105		
					5000K	10.5	1000	1043	104		

Notes: 1. For more delivered lumens and test data see below, or visit ETISSL.com

DIMENSIONS / DETAILS



MOUNTING (Included)



QUICK AND EASY INSTALLATION



Easily twists into existing lamp holder, just like a light bulb

Included:

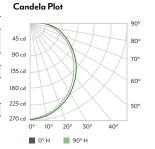
- SpeedMount™ Socket
- Mounting Plate Screws
- · Wire Connectors



PHOTOMETRIC SAMPLE

Photometric values based on tests performed in compliance with LM-63 & LM-79

0° = 1.29 90° = 1.28



PERFORMANCE / Data

imen Maintenance						
TM-21 Lumen Maintenance (54,000 hours)						
>89%						
TM-21 Theoretical L70 (hours)						
> 160,000						

Load Information

Power Factor	> 0.90
THD	< 20%
Frequency	60 Hz
Low Temp Start / Max Temp	-20°C (-4°F)/40°C (104°F)

SPACING